

Growing Up in Ireland: The Lives of 9-year-olds of Cohort '08

The Growing Up in Ireland Study Team
16th June 2021 #GUIat9

Dr Eoin McNamara (Research Analyst, ESRI)

Dr Desmond O'Mahony (Research Analyst, ESRI)









Outline

Section	Topic
1	Introduction
2	Family
3	Physical Health
4	Play and Activities
5	Education and Cognitive Development
6	Socio-emotional Well-being
7	Relationships
8	Policy Implications and Conclusions



Introduction

- Growing Up in Ireland is the national longitudinal study of young people – two cohorts (Cohort '98/'08)
- Report follows the 9yr wave of interviews for Cohort '08 (2018)
 - Data collected from parents, the 9-yr-old and school (postal)
 - Fifth wave of data collection
- 8,032 cases included in the analysis (51% boys, 49% girls)
 - -72% of all cases included at 9 months (11,134)
 - -89% of all cases included at age 5 (9,001)
 - Data reweighted

















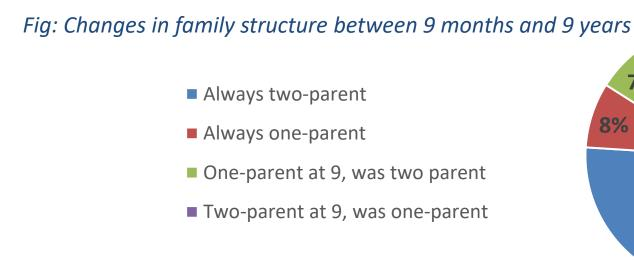


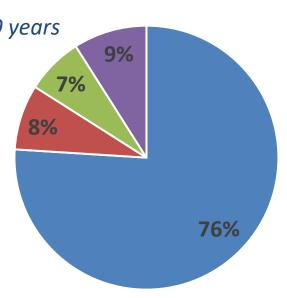




Family: Structure

- 85% of 9-year-olds lived in two-parent families
 - Less likely for: lowest income families (66%)
 - lowest social class families (58%)
- 88% of 9-year-olds had at least one other child at home
 - Less likely for one-parent families (67%)
- Most children lived in a stable family structure....

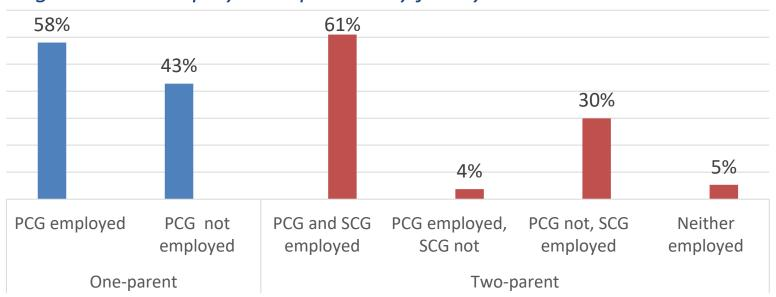






Family: Employment

Fig: Parental employment pattern by family structure



Missed out on family time because of work commitments?

- 55% of fathers

- 42% of mothers

Turned down work opportunities because of family commitments?

- 20% of fathers

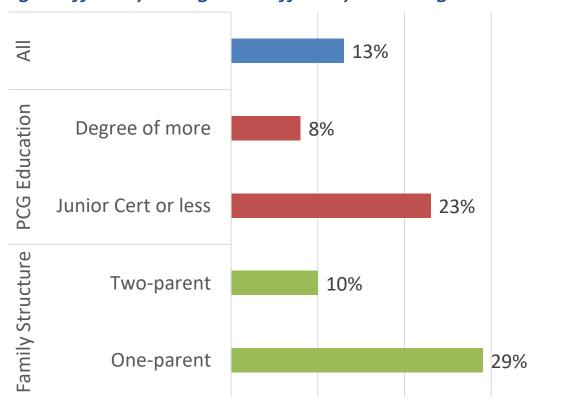
- 28% of mothers



Family: Financial Stress

Parents were asked about the degree of ease or difficulty their household had making ends meet...

Fig: 'Difficulty' or 'great difficulty' making ends meet



Trends in financial stress reflect wider economic circumstance:

- 5 years old in 2013 = 26%
- 9 months in 2008/9 = 13%





















Health

 Parents were asked to describe their child's current health....

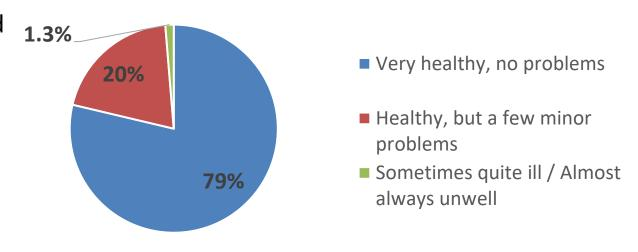
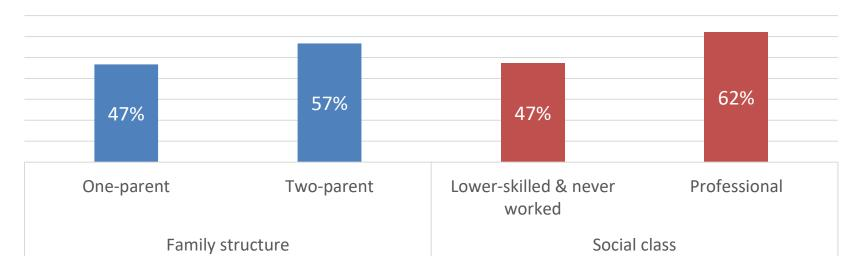


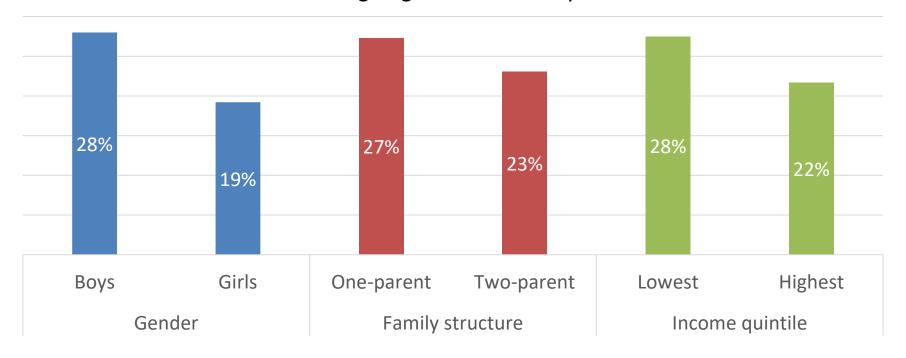
Fig: Social gradient in percentage of children who were 'very healthy' at every wave





Health: Chronic Illness

- Almost one-in-four (24%) parents said their child had a longstanding illness, condition or disease
 - Differences observed according to gender and family circumstance....



Most commonly reported conditions:

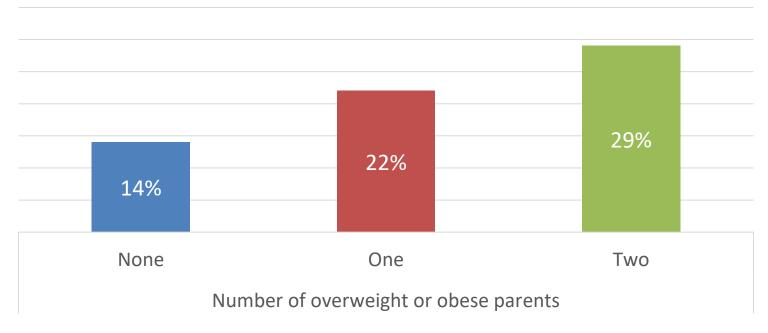
Asthma (9%), eczema (3%), autistic spectrum disorders (3%), respiratory allergies (3%)



Health: Overweight & Obesity

- 18% of 9-year-olds were overweight and 5% were obese; higher for....
 - **Girls** (24% vs 21%)
 - Those from lowest income families (31% vs 15% highest income)
 - Those who were overweight/obese at 3yrs (73% of obese 3YOs still overweight/obese)
 - Those whose parents were also overweight or obese....





















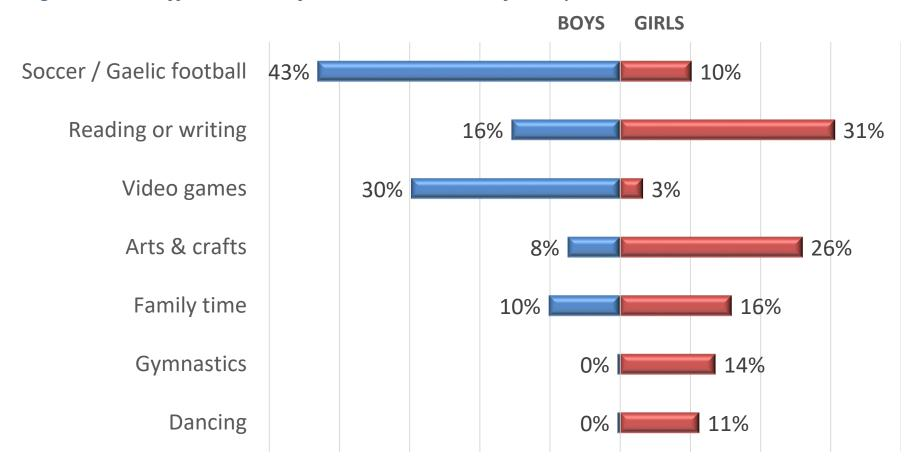




Play and Activities

Children were asked to list their favourite things to do in their free time...

Fig: Gender differences in favourite activities for 9-year-olds

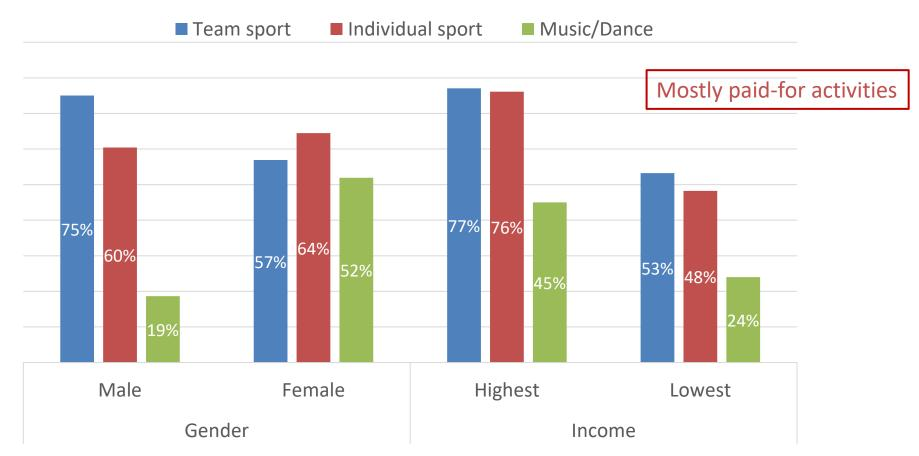




Play and Activities

Parents were asked about organised activities the 9-year-old participated in...

Fig: Most common organised activities, by gender and income





Play and Activities

INTERNET / COMPUTER SCREEN TIME:

- Second most popular 'favourite activity' (29% of boys, 24% of girls)
- Almost all children had access to the internet
 - 69% owned the device
- 53% said they were allowed to use the internet unsupervised
- Most common activities:
 - playing games alone (81%), YouTube (78%), searching for info (55%)

SCREEN TIME USAGE WAS HIGHER...

- At the weekend
- For those with lower-educated parents
- For high screen-time users at age 5



Education and Cognitive Development



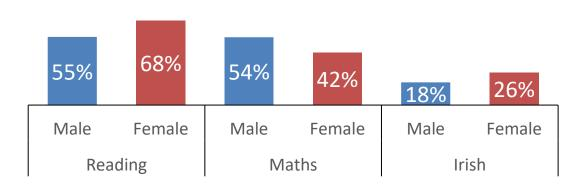


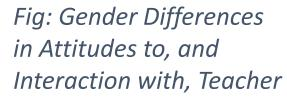




Education: Attitude

Fig: Gender Differences in Attitudes to School Subjects: "Always like it"

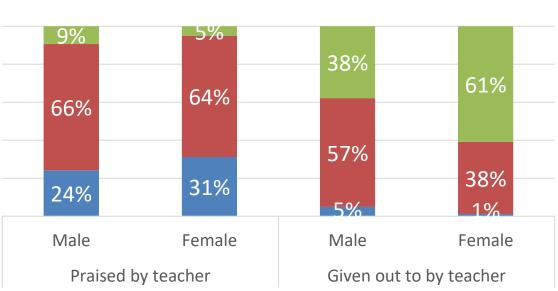




Never

Always

Sometimes

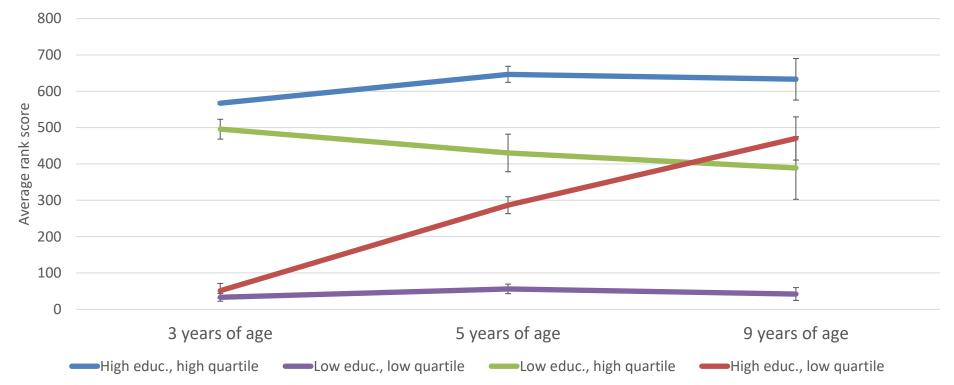




Education: Cognitive Development

- Drumcondra reading (vocabulary) test scores were linked to parental behaviours
- Reading daily to the child and frequently listening to the child read were found to have a strong association with standardised test performance

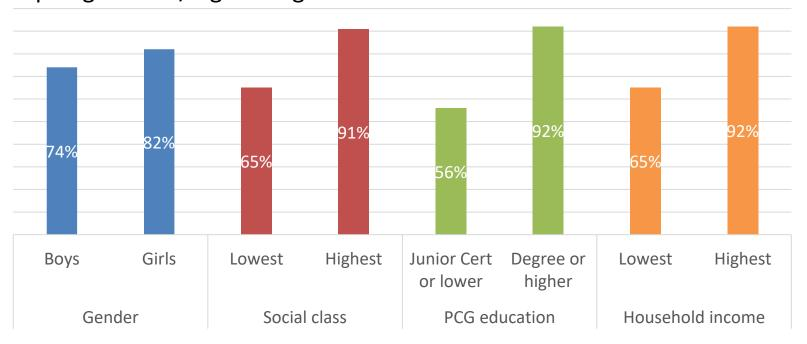
Fig: Changes in score on BAS vocabulary tests at 3 5, and 9, by parental education and bottom vocabulary quartile





Education: Expectations

 Almost four-fifths (78%) of parents expected their child to get a degree or postgraduate/higher degree



- Expectations were lower for children who had....
 - lower Drumcondra reading scores at 9yrs
 lower vocabulary scores at 5yrs
 - more negative (teacher-reported) dispositions towards school at age 5





Socio-emotional Well-being and Relationships



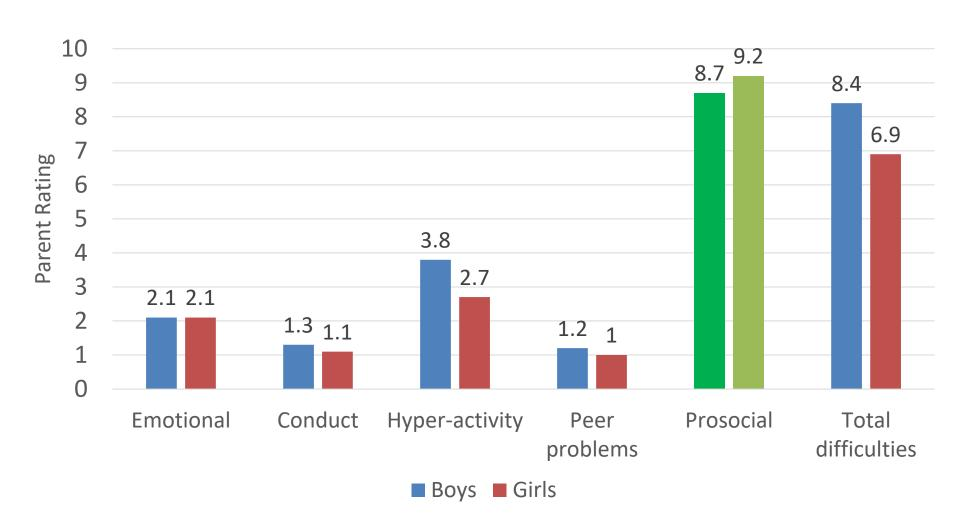






Socio-emotional Well-being

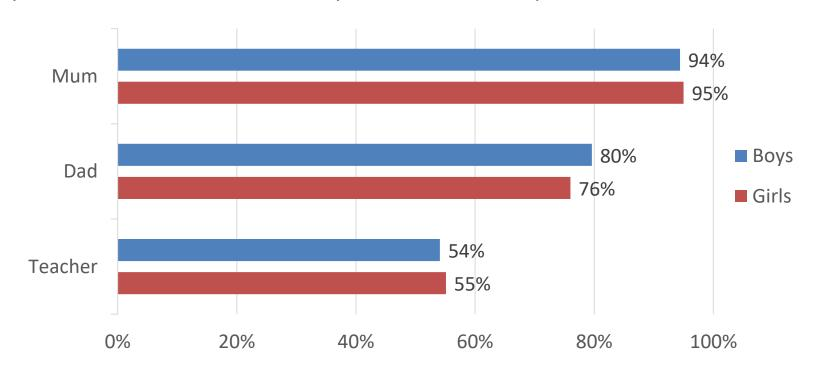
Fig: Primary Caregiver (mother) report of mean SDQ scores by gender





Relationships: Parents

- Parents reported having close relationships with their children
 - Longitudinally, low closeness / high conflict were transitory
- Around 80% of children said they got on very well with their parents
 - Girls more likely to say they got on very well
- 9-year-olds were asked who they'd talk to about a problem....

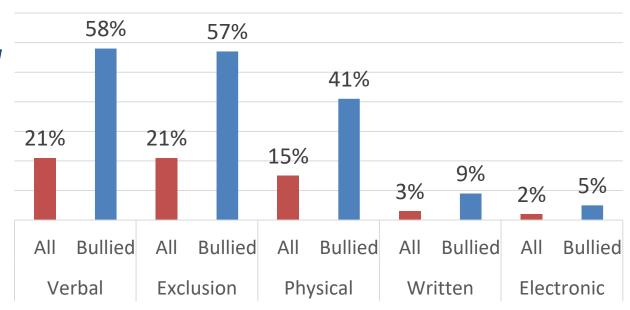




Relationships: Peers

- Child-report: 60% said they more than 10 friends
- Parent-report: Almost all 9-year-olds had at least one close friend, about 50% had 4+
- No friends? 4% (child-report) 1% (parent-report)
- Almost two-fifths of children said they had been picked on in the last year

Fig: Types of bullying reported by 9-year-old

















Growing Up In Ireland Conclusion and Policy Implications National Longitudinal Confidence of the Implication Control C

RISKS / THREATS:

- Gender differences and social gradient evident in key outcomes of health and education
- Policy needs to be responsive to gender and age appropriate behaviours and should aim to close the gaps presented by differences in family circumstances

COVID-19 context:

- This report references the experiences of the children before the current pandemic but highlights disparities that could potentially be magnified as a result of the pandemic
- Understanding developmental trajectories from infancy to middle childhood can help to understand learning loss and set targets for improvement/recovery



Growing Up Conclusion and Policy Implications National Longitudial National Longitudial

RESOURCES:

- Evidence of economic recovery
- Positive findings with regard to health, education and relationships
- Opportunities to strengthen support networks for 'at risk' children

WHAT NEXT?:

- Special COVID-19 survey conducted in Dec 2020 (data forthcoming from CSO)
- Data collection with Cohort '98 at age 13 wave beginning this month
- Opportunities to explore impact of the pandemic vs recession in cross cohort comparisons



Thanks

#GUIat9

- Our co-authors and the wider GUI team
- Our colleagues at Trinity College and the CSO
- The DCEDIY and Assistant Secretary General Bernie McNally
- Especially the 9-year-olds, their families and their teachers



Self-concept

- 9-year-olds completed the Piers-Harris Scale to measure their own self-concept
 - The risk of being in lowest two 'total score' categories was higher for boys, those in lower income families, those in one-parent families and those whose parents had lower education

